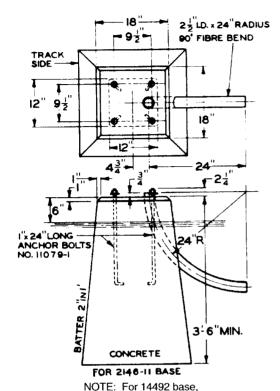
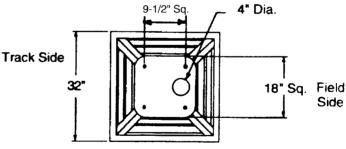
Suggested Foundations For Flashing Light Signals Using 4 Inch Masts



locate conduit entrance in center of foundation.

Concrete Foundations

locate conduit entrance in center of foundation.

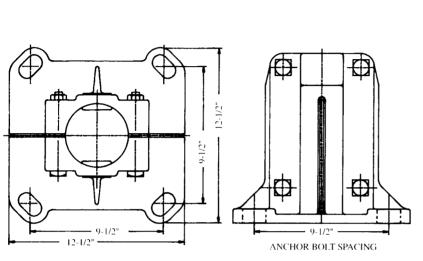


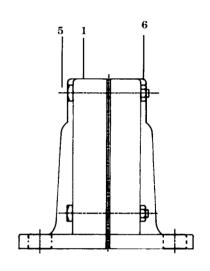
Crown of Roadway Ground Line 4" Conduit Elbow Supplied by Others

Galvanized Steel Foundation
No. 1181-10

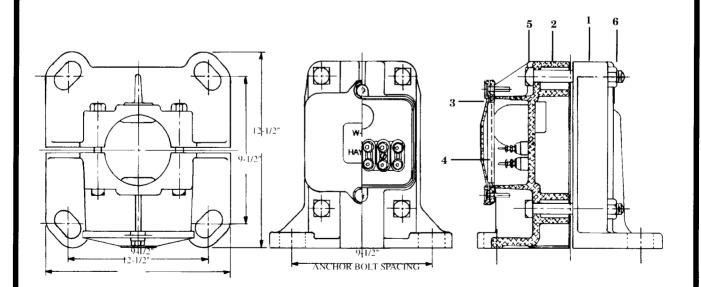
Clamp Bases for 4 Inch Masts

These cast aluminum clamp type signal bases are available as plain split bases or with one or both halves having a cast-in junction box capable of holding a bakelite terminal strip of 6 units (12 binding posts).





Reference A



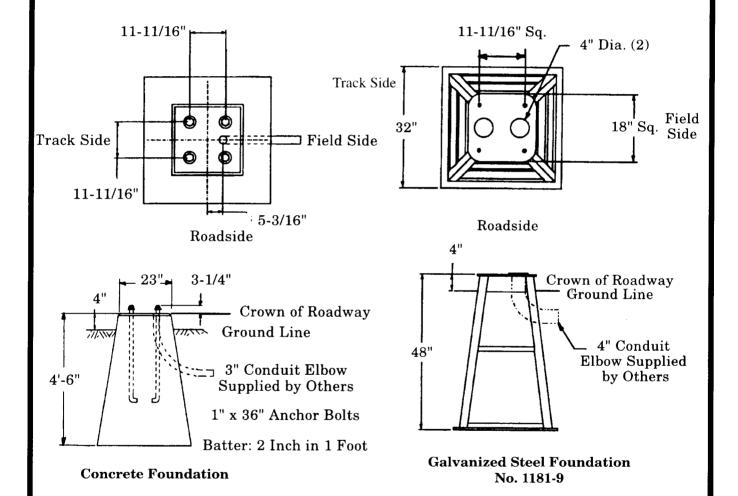
Reference B



Clamp Bases for 4 Inch Masts

Reference	Description	Part No.
Α	Type 14492 Plain Split Base Assembly, for 4" I.D. pipe, with 9-1/2" x 9-1/2" anchor bolt spacing	14492-A
A1	Type 2143 Plain Split Base Assembly, for 4" I.D. pipe, with 11-11/16" x 11-11/16" anchor bolt spacing (not shown)	2143-A
В	Type 2146 Junction Box Split Base Assembly with six terminals for 4" I.D. pipe, with 9-1/2" x 9-1/2" anchor bolt spacing	2146-A-11
В1	Type 2147 Junction Box Split Base Assembly with six terminals, for 4" I.D. pipe, with 11-11/16" x 11-11/16" anchor bolt spacing (not shown)	2147-A-11
С	Same as Reference B but junction box on both halves (not shown)	2146-A-12
C1	Same as Reference B1 but junction box on both halves (not shown)	2147-A-12
	REPLACEMENT PARTS	
1	Plain Half Base Casting for Reference A and B	1449-A-1
1A	Plain Half Base Casting for Reference A1 and B1	2143-A-1
2	Junction Box Half Casting for Reference B and C	2146-A-15-C
2A	Junction Box Half Casting for Reference B1 and C1	2147-A-15-A
3	Cover for Reference B and C	2148-A-16
3A	Cover for Reference B1 and C1	2148-16-1
4	Double row terminal block	2507-106
5	3/4"-10 x 6-1/2" hex head bolt	CC-12-UU-3-065
6	3/4"-10 hex nut	JJ-12-UU-3

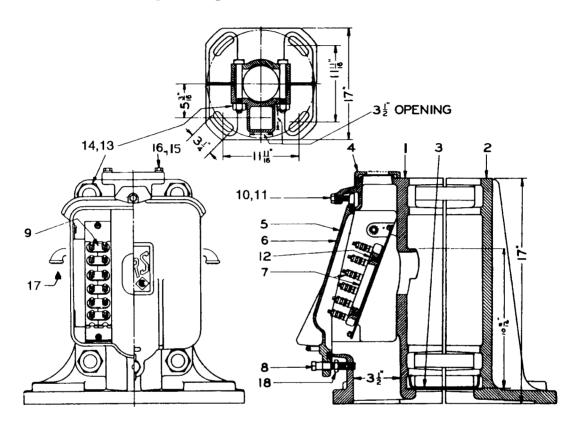
Suggested Foundations For Flashing Light Signals or Model 10 Gate Signals Using 5 Inch Masts





Clamp Bases for 5 Inch Masts

These cast aluminum clamp type signal bases are available as plain split bases or with one or both halves having a cast-in junction box capable of holding the required number of terminals.



Reference A

Reference	Description	Part No.	
A	Type 2149 Junction Box Split Base Assembly with 24 terminals, for 5" I.D. pipe, with 11-11/16" x 11-11/16" anchor bolt spacing.	2149-A-111-G	
В	Same as Reference A but with 32 terminals (not shown).	2149-A-121	
С	Same as Reference A but for use with mast mounted power supply (not shown).	2149-A-111-K	
D	Same as Reference A but with junction box on both halves, and 48 terminals (not shown).	2149-A-112-E	
Е	Type 2149 Plain Split Base Assembly for 5" I.D. pipe, with 11-11/16" x 11-11/16" anchor bolt spacing (not shown).	2149-A-213	

Parts for Clamp Bases for 5 Inch Masts

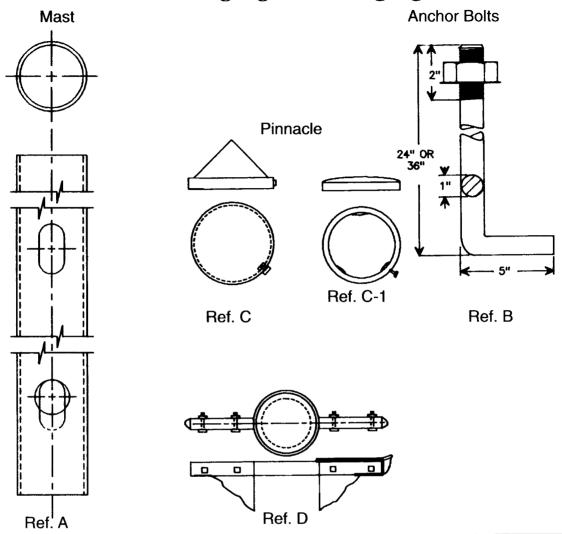
Ordering References

Reference	Description	Part No.
1	Junction box half	2149-A-15-D
2	Split base half	2149-A-13
3	Pipe shield	2149-44
4	Cap with 1-1/2" NPT hole	2149-A-28-G
5	Weatherstrip	400-39-00
6	Cover	2149-A-16
7	Terminal strip with hardware	2508-106
8	5/16"-18 x 2" hex head cap screw	BB-12-GG-3-02
9	Shunting plate	7323-2
10	5/16" plain washer	PP-00-AK-3
11	5/16"-18 x 1" hex head cap screw	BB-12-GG-3-01
12	1/4"-20 x 3/4" filister head machine screw	AA-16-EE-3-0075
13	1" x 8" hex nut	HH-12-YY-3
14	1"-8 x 8" hex head bolt	CC-12-YY-3-08
15	3/8"-16 x 1-1/8" hex head cap screw	BB-12-JJ-3-0112
16	3/8" split lockwasher	RR-00-JJ-3
17	Ventilator assembly	1143-16-A
18	Push nut	970-45

(773) 254-9600



Parts for Flashing Light Crossing Signals



Ref.	Description	Part No.
A	Mast, 4" I.D. X 15'-6" long, for flashing light signals. Please specify drilling.	714-00-00
A-1	Mast, 5" I.D. X 16' long for flashing light signals or flashing light signals with gates. Please specify drilling. (Not shown).	715-00-00
В	Galvanized steel anchor bolt, for gated signal, 1" X 36" with washer and hex nut.	11079
B-1	Galvanized steel anchor bolt, for flashing light signal, 1" X 24" with washer and hex nut. (Not shown).	11079-1
	*Anchor bolts for cantilever structures available upon request.	
С	Pinnacle for 4" I.D. mast.	110-A-6
C-1	Pinnacle for 5" I.D. mast.	110-A-8
D	Pole step, complete for 4" I.D. mast.	10151
D-1	Pole step, complete for 5" I.D. mast. (Not shown).	10152